
# RETIREMENT PLAN FOR THE EMPLOYEES OF THE TOWN OF SURFSIDE FINANCIAL STATEMENTS FOR THE FISCAL YEAR ENDED SEPTEMBER 30, 2020



# **CONTENTS**

Independent Auditors' Report	1-3
${\bf Management's\ Discussion\ and\ Analysis\ (Required\ Supplementary\ Information)\}$	4-7
Financial Statements	
Statement of Fiduciary Net Position	9
Required Supplementary Information	
Schedule of Changes in the Town's Net Pension Liability and Related Ratios	27
<b>Supplementary Information</b>	
Schedules of Administrative and Investment Expenses	29
Reporting Section	
Independent Auditors' Report on Internal Control over Financial Reporting and on Compliance and Other Matters Based on an Audit of Financial Statements Performed in Accordance with <i>Government Auditing Standards</i>	





#### INDEPENDENT AUDITORS' REPORT

To the Pension Board and Plan Administrator Retirement Plan for Employees of the Town of Surfside

#### Report on the Financial Statements

We have audited the accompanying financial statements of the Retirement Plan for Employees of the Town of Surfside (the Plan), which comprise the statement of fiduciary net position as of September 30, 2020, and the related statement of changes in fiduciary net position for the fiscal year then ended, and the related notes to the financial statements.

#### Management's Responsibility for the Financial Statements

Management is responsible for the preparation and fair presentation of these financial statements in accordance with accounting principles generally accepted in the United States of America; this includes the design, implementation, and maintenance of internal control relevant to the preparation and fair presentation of financial statements that are free from material misstatement, whether due to fraud or error.

## Auditors' Responsibility

Our responsibility is to express an opinion on these financial statements based on our audit. We conducted our audit in accordance with auditing standards generally accepted in the United States of America and the standards applicable to financial audits contained in *Government Auditing Standards*, issued by the Comptroller General of the United States. Those standards require that we plan and perform the audit to obtain reasonable assurance about whether the financial statements are free from material misstatement.

An audit involves performing procedures to obtain audit evidence about the amounts and disclosures in the financial statements. The procedures selected depend on the auditors' judgment, including the assessment of the risks of material misstatement of the financial statements, whether due to fraud or error. In making those risk assessments, the auditor considers internal control relevant to the entity's preparation and fair presentation of the financial statements in order to design audit procedures that are appropriate in the circumstances, but not for the purpose of expressing an opinion on the effectiveness of the entity's internal control. Accordingly, we express no such opinion. An audit also includes evaluating the appropriateness of accounting policies used and the reasonableness of significant accounting estimates made by management, as well as evaluating the overall presentation of the financial statements.



We believe that the audit evidence we have obtained is sufficient and appropriate to provide a basis for our audit opinion.

### **Opinion**

In our opinion, the 2020 financial statements referred to above present fairly, in all material respects, the fiduciary net position of the Plan, as of September 30, 2020, and the changes in fiduciary net position for the fiscal year then ended in accordance with accounting principles generally accepted in the United States of America.

#### **Other Matters**

# Prior Year Comparative Information

We have previously audited the Plan's 2019 financial statements, and our report dated June 29, 2020, expressed an unmodified opinion on those financial statements. In our opinion, the comparative information presented herein as of and for the fiscal year ended September 30, 2019, is consistent, in all material respects, with the audited financial statements from which it has been derived.

# Required Supplementary Information

Accounting principles generally accepted in the United States of America require that the management's discussion and analysis, schedules of changes in the Town's net pension liability and related ratios, Town's contributions, and investment returns on pages 4 to 7 and 26 to 28, be presented to supplement the financial statements. Such information, although not a part of the financial statements, is required by the Governmental Accounting Standards Board who considers it to be an essential part of financial reporting for placing the financial statements in an appropriate operational, economic, or historical context. We have applied certain limited procedures to the required supplementary information in accordance with auditing standards generally accepted in the United States of America, which consisted of inquiries of management about the methods of preparing the information and comparing the information for consistency with management's responses to our inquiries, the financial statements, and other knowledge we obtained during our audit of the financial statements. We do not express an opinion or provide any assurance on the information because the limited procedures do not provide us with sufficient evidence to express an opinion or provide any assurance.

#### Supplementary Information

Our audit was conducted for the purpose of forming an opinion on the financial statements taken as a whole. The Schedules of Administrative and Investment Expenses (the Schedules) are presented for purposes of additional analysis and are not a required part of the financial statements.

The Schedules are the responsibility of management and were derived from and relate directly to the underlying accounting and other records used to prepare the financial statements. Such information has been subjected to the auditing procedures applied in the audit of the financial statements and certain additional procedures, including comparing and reconciling such information directly to the underlying accounting and other records used to prepare the financial statements or to the financial statements themselves, and other additional procedures in accordance with auditing standards generally accepted in the United States of America. In our opinion, the supplementary information is fairly stated, in all material respects, in relation to the financial statements as a whole.

## Other Reporting Required by Government Auditing Standards

In accordance with *Government Auditing Standards*, we have also issued our report dated June 10, 2021 on our consideration of the Plan's internal control over financial reporting and on our tests of its compliance with certain provisions of laws, regulations, contracts, and other matters. The purpose of that report is solely to describe the scope of our testing of internal control over financial reporting and compliance and the results of that testing, and not to provide an opinion on the effectiveness of the Plan's internal control over financial reporting or on compliance. That report is an integral part of an audit performed in accordance with *Government Auditing Standards* in considering the Plan's internal control over financial reporting and compliance.

Miami, FL

June 10, 2021

Marcun LLP



#### **MANAGEMENT'S DISCUSSION AND ANALYSIS**

This discussion and analysis of the Retirement Plan for Employees of the Town of Surfside (the Plan) provides an overview of the financial activities and funding conditions for the fiscal years ended September 30, 2020 and 2019. Please review this discussion and analysis in conjunction with the financial statements and the notes to the financial statements which follow this discussion.

#### **OVERVIEW OF FINANCIAL STATEMENTS**

#### Financial Statements

The Plan presents select comparative financial information as of and for the fiscal years ended September 30, 2020 and 2019. The financial statements are prepared using the accrual basis of accounting in accordance with the Governmental Accounting Standards Board (GASB) pronouncements. The two financial statements are the statement of fiduciary net position and the statement of changes in fiduciary net position.

The statement of fiduciary net position presents information on all of the Plan's assets and liabilities with the difference between the two reported as net position restricted for pension benefits. This represents the value of net position held in trust to pay pension benefits. The Plan did not have any deferred outflows or inflows as of September 30, 2020 or 2019.

By contrast, the statement of changes in fiduciary net position presents information showing how the Plan's net position changed, on a comparative basis, with additions (revenues) and deductions (expenses) for the fiscal year.

#### Notes to Financial Statements

The notes to financial statements are an integral part of the financial statements and provide additional information and schedules that are essential for a full understanding of the Plan provided in the financial statements. Among other things, information in the notes discloses the method used to value investments, a general description of the Plan, contribution information and investment information.

## Required Supplementary Information

Because of the long-term nature of a defined benefit plan, the Plan provides two required schedules of historical trends based on the actuarial valuations performed by the Plan's actuary and one analysis of investment returns by the Plan's investment consultant.

## Other Supplementary Information

Other schedules provided are the schedules of administrative and investment expenses (supplementary information) incurred by the Plan.

#### FINANCIAL HIGHLIGHTS

The Plan's fiduciary net position restricted for pension benefits held in trust increased by \$2,118,754 from \$24,130,975 (fiscal year ended September 30, 2019), to \$26,249,729 for the fiscal year ended September 30, 2020, (an increase of 8.9% over the prior year) as a result of the current year's activities.

The contribution from the Town for the fiscal year ended September 30, 2020, increased by \$323,643 to \$1,141,115, an increase of approximately 39.6% based on the annual required contribution delineated in the October 1, 2018, actuarial valuation and additional contributions that the Town had budgeted at the beginning fiscal year 2020.

The Plan's investments had net investment income for the fiscal year ended September 30, 2020, of \$1,267,297 compared with the net investment income of \$932,756 for the fiscal year ended September 30, 2019, an increase of \$334,541 or 35.9%, due to continued positive market conditions during 2020.

Benefit payments for the fiscal year ended September 30, 2020 were \$834,962, a decrease of \$(327,858) or (28.2) % from the fiscal year ended September 30, 2019.

#### FINANCIAL ANALYSIS

The total fund investment performance for the investments under management for the fiscal years ended 2020 and 2019 was 5.38% and 4.34% respectively. The actuarial assumed investment rate of return was unchanged at 7.25%.

#### PLAN NET POSITION

The table below shows a comparative summary of Fiduciary Net Position:

	_		Increase (Decrease)		
	Septem	ber 30,	2019 to 2020		
	2020	2019	Amount	Percent	
Investments	\$ 26,183,783	\$ 24,130,518	\$ 2,053,265	8.5%	
Other assets	123,086	87,987	35,099	39.9%	
Total Assets	26,306,869	24,218,505	2,088,364	8.6%	
<b>Total Liabilities</b>	57,140	87,530	(30,390)	-34.7%	
Net Position Restricted					
for Pension Benefits	\$ 26,249,729	\$ 24,130,975	\$ 2,118,754	8.8%	

Plan investments increased as expected due to employee and Town contributions.

#### **CHANGES IN PLAN NET POSITION**

The table below shows a comparative summary of the changes in the fiduciary net position and reflects the activities of the Plan.

				Increase (Dec	crease)	
				2019 to 2020		
		2020	2019	 Amount	Percent	
Employer contributions	\$	1,141,115	\$ 817,472	\$ 323,643	39.6%	
Member contributions		696,439	498,404	198,035	39.7%	
Net investment income		1,267,297	 932,756	 334,541	35.9%	
<b>Total Additions</b>	<u>\$</u>	3,104,851	\$ 2,248,632	\$ 856,219	38.1%	
				 Increase (Dec		
				 2019 to 20	020	
		2020	2019	Amount	Percent	
Benefit payments	\$	834,962	\$ 1,162,820	\$ (327,858)	-28.2%	
Refund of contributions		42,964	146,004	(103,040)	-70.6%	
Administrative expenses		108,171	 118,209	 (10,038)	-8.5%	
<b>Total Deductions</b>	\$	986,097	\$ 1,427,033	\$ (440,936)	-30.9%	

The Plan incurred a positive return of the fair value of its investments in 2020 (5.38%), at a higher rate than 2019 (4.34%). This fluctuation created an increase in net investment income in 2020 as compared to 2019. Administrative expenses remained consistent from 2019 to 2020.

Refunds of contributions decreased due to less employees terminating or leaving the retirement Plan during fiscal year 2020. The refunds of contributions are the employee's 8% contribution with the interest gained during the years of employment. Once these refunds are paid these employees are no longer eligible for any benefits from the Plan in the future.

## PLAN MEMBERSHIP

The table below reflects the Plan membership as of the actuarial valuation dates noted below:

#### **CHANGES IN PLAN MEMBERSHIP**

	October 1,		_	
	2019	2018	Change	
Plan Membership				
Inactive plan members and beneficiaries currently receiving benefits	40	38	2	
Inactive plan members entitled but not yet receiving benefits	6	7	(1)	
Active plan members	99	95	4	
Total	145	140	5	

#### **FUNDING PROGRESS**

Of primary concern to most Plan participants is the amount of money available to pay benefits. Historically, defined benefit pension plans have been underfunded when the employer failed to make annual actuarially required contributions to the Plan. The Town has traditionally contributed the annual required contribution as determined by the Plan's Actuary, as required by state law.

#### ASSET ALLOCATION

The following table indicates the asset allocations at fair value as of September 30, 2020 and 2019.

	September 30,					
	2020				2019	
Money market funds	\$	215,296	0.8%	\$	315,310	1.3%
Certificate of deposits			0.0%		30,137	0.1%
U.S. treasury securities		87,167	0.3%		177,751	0.7%
U.S. government agency bonds			0.0%		183,449	0.8%
Municipal obligations		302,946	1.2%		340,534	1.4%
Corporate bonds		2,748,137	10.5%		2,299,474	9.5%
Mortgage backed securities		3,108,016	11.9%		2,951,650	12.2%
Equities						
Common stock, ADR's, and EFT's		6,318,023	24.1%		6,855,861	28.4%
Mutual funds		11,112,824	42.4%		8,510,516	35.3%
Real estate investment trusts		132,002	0.5%		270,883	1.1%
Collective investment trusts		666,186	2.5%		707,514	2.9%
Core real estate fund		1,493,186	5.7%		1,487,439	6.2%
				Φ.	21122 712	
<b>Total Investments</b>	\$	26,183,783	100.0%	\$	24,130,518	100.0%

#### **INVESTMENT ACTIVITIES**

Investment income is vital to the Plan's continued financial stability. Therefore, the Board of Trustees have a fiduciary responsibility to act prudently and discretely when making Plan investment decisions. To assist the Board in this area, a comprehensive formal Investment Policy is reviewed periodically. The last amendment to the Investment Policy was on November 13, 2019.

The Board reviews portfolio performance quarterly. Performance is evaluated and monitored by an independent investment consultant as to manager style, collectively by investment type, and for the aggregate portfolio. Investment types include domestic and international equities and fixed income obligations.

#### CONTACTING THE PLAN'S FINANCIAL MANAGEMENT

The financial report is designed to provide residents, taxpayers, Plan participants, and other interested parties with an overview of the Plan's finances and the prudent exercise of the Board's oversight. If you have any questions regarding this report or need additional financial information, please contact the Pension Plan Administrator, 9293 Harding Avenue, Surfside, Florida 33154.



# STATEMENT OF FIDUCIARY NET POSITION

# SEPTEMBER 30, 2020 (WITH COMPARATIVE TOTALS AS OF SEPTEMBER 30, 2019)

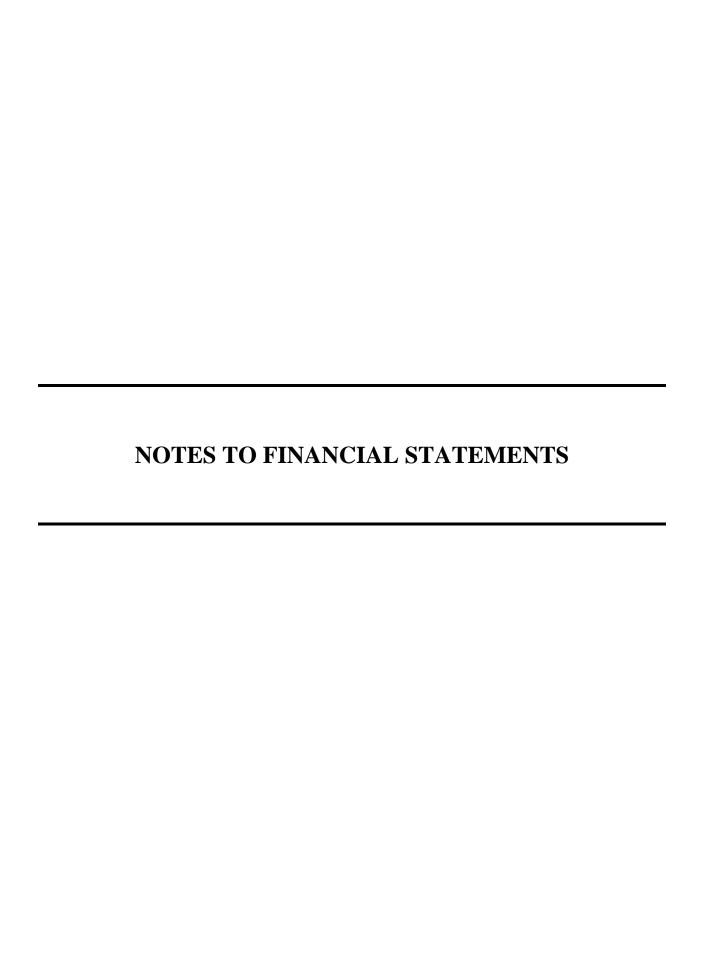
	2020	2019
Assets		
Money market funds	\$ 215,296	\$ 315,310
Certificates of deposit	, 	30,137
U.S. treasury securities	87,167	177,751
U.S. government agency bonds		183,449
Municipal obligations	302,946	340,534
Corporate bonds	2,748,137	2,299,474
Mortgage backed securities	3,108,016	2,951,650
Equities		
Common stock and American depositary receipts		
and exchange traded funds	6,318,023	6,855,861
Mutual funds	11,112,824	8,510,516
Real estate investment trusts	132,002	270,883
Collective investment trust	666,186	707,514
Core real estate fund	 1,493,186	 1,487,439
<b>Total Investments</b>	 26,183,783	 24,130,518
Receivables		
Accrued interest and dividends	41,905	42,508
Employee contributions	57,364	21,948
Other receivables	 21,972	 21,972
<b>Total Receivables</b>	 121,241	86,428
Prepaid Expenses	 1,845	 1,559
Total Assets	 26,306,869	 24,218,505
Liabilities		
Accounts payable	39,856	58,931
Refunds due to members	 17,284	 28,599
Total Liabilities	 57,140	87,530
<b>Net Position Restricted for Pension Benefits</b>	\$ 26,249,729	\$ 24,130,975

The accompanying notes are an integral part of these financial statements.

## STATEMENT OF CHANGES IN FIDUCIARY NET POSITION

# FOR THE FISCAL YEAR ENDED SEPTEMBER 30, 2020 (WITH COMPARATIVE TOTALS FOR FISCAL YEAR ENDED SEPTEMBER 30, 2019)

		2020	2019
Additions			
Contributions			
Plan members	\$	696,439	\$ 498,404
Town		1,141,115	 817,472
<b>Total Contributions</b>		1,837,554	 1,315,876
Investment Income			
Net appreciation in fair value of investments		736,044	360,383
Interest and dividends	-	622,374	 683,762
		1,358,418	1,044,145
Less investment expenses		(91,121)	 (111,389)
Net Investment Income		1,267,297	 932,756
<b>Total Additions</b>		3,104,851	 2,248,632
Deductions			
Benefit payments		834,962	1,162,820
Refunds of contributions		42,964	146,004
Administrative expenses		108,171	 118,209
<b>Total Deductions</b>		986,097	 1,427,033
Change in Net Position		2,118,754	821,599
Net Position Restricted for Pension Benefits			
Beginning		24,130,975	 23,309,376
Ending	\$	26,249,729	\$ 24,130,975



#### NOTES TO FINANCIAL STATEMENTS

## FOR THE FISCAL YEAR ENDED SEPTEMBER 30, 2020

#### NOTE 1 – SUMMARY OF SIGNIFICANT ACCOUNTING POLICIES

#### **BASIS OF ACCOUNTING**

The accompanying financial statements of the Retirement Plan for Employees of the Town of Surfside (the Plan) are prepared using the accrual basis of accounting in accordance with accounting principles generally accepted in the United States of America (U.S. GAAP) as applied to governmental units. The Governmental Accounting Standards Board (GASB) is the accepted standard-setting body establishing governmental accounting and financial reporting principles. Plan member contributions are recognized in the period in which the contributions are due. Employer contributions are recognized when due and the employer has made a formal commitment to provide the contributions. Benefits and refunds are recognized when due and payable in accordance with the terms of the Plan.

#### METHOD USED TO VALUE INVESTMENTS AND INVESTMENT INCOME RECOGNITION

Investments are reported at fair value with the exception of money market funds which are at amortized cost. Net appreciation (depreciation) in fair value of investments includes realized and unrealized gains and losses. Realized gains and losses are determined on the basis of specific cost. Purchases and sales of securities are recorded on the trade-date basis. Interest and dividends are recorded as earned on the accrual basis. For more detail regarding the methods used to measure the fair value of investments refer to the fair value hierarchy in Note 3.

Within certain limitations as specified in the Plan, the investment policy is determined by the pension Board of Trustees (the Board) and is implemented by its investment manager.

#### **CONTRIBUTION REFUNDS**

The defined benefit plan is contributory and employee contributions are one hundred percent refundable with interest at the rate of four percent per annum to terminated non-vested participants as well as vested former participants who elect to forfeit all rights to any benefits of the Plan.

#### **NET POSITION RESTRICTED FOR PENSION BENEFITS**

The net position restricted for pension benefits is the difference between the total plan assets and the total plan liabilities, and is held in trust for pension benefits.

#### NOTES TO FINANCIAL STATEMENTS

## FOR THE FISCAL YEAR ENDED SEPTEMBER 30, 2020

#### NOTE 1 – SUMMARY OF SIGNIFICANT ACCOUNTING POLICIES (CONTINUED)

#### PLAN EXPENSES

In accordance with the provisions of the Plan, investment and administrative expenses of the Plan may be paid either by the Town or the Plan. The established policy is that the Plan pays all of the investment and administration expenses of the Plan as well as the actuarial fees for annual actuarial valuations. It has been the Town's practice to pay the fees for any additional actuarial services provided.

#### **USE OF ESTIMATES**

The preparation of financial statements in conformity with GAAP requires the Plan to make estimates and assumptions that affect certain reported amounts and disclosures. Accordingly, actual results may differ from those estimates.

#### **COMPARATIVE INFORMATION**

The financial statements include certain prior year summarized comparative information. Such information does not include sufficient detail to constitute presentation in conformity with accounting principles generally accepted in the United States of America. Accordingly, such information should be read in conjunction with the Plan's financial statements for the fiscal year ended September 30, 2019, from which the comparative information was derived. Certain amounts in 2019 have been reclassified to conform to September 30, 2020 financial statement presentation.

#### NOTE 2 – PLAN DESCRIPTION

#### **PLAN DESCRIPTION**

The Retirement Plan was established by a Town Ordinance approved by the Commissioners and effective January 1, 1962. The Plan is subject to certain provisions of Chapter 112, Florida Statutes. The benefit provisions, amendments thereto, and all other requirements are established by Town Ordinance. Participants should refer to the Plan document for more complete information.

#### NOTES TO FINANCIAL STATEMENTS

## FOR THE FISCAL YEAR ENDED SEPTEMBER 30, 2020

### NOTE 2 – PLAN DESCRIPTION (CONTINUED)

#### PLAN DESCRIPTION (CONTINUED)

The Retirement Plan is a contributory defined benefit single-employer retirement plan covering substantially all employees of the Town of Surfside. To be eligible to participate in the Plan you must be a police officer or other employee and be a regular full-time employee whose customary employment is for 32 hours or more per week, and for six (6) months or more of the year. During 2011, the Town passed Ordinance 11-1580, which grants the right to Charter Officers to opt out of the Plan at any time. The administration of the Plan is under the responsibility of a five-member pension Board, which is subject to the ultimate authority of the Town Commission.

The Plan is administered by a pension Board comprised of:

- a. Two permanent residents of the Town appointed by Town Commission
- b. A elected representative of the police department
- c. A elected representative of the other employees of the Town
- d. The Town Manager (a permanent member of the Board)

Membership consisted of the following as of October 1, 2019, the date of the latest actuarial valuation:

Inactive plan members and beneficiaries currently receiving benefits	40
Inactive plan members entitled but not yet receiving benefits	6
Active plan members	99
<b>Total Members</b>	145

#### CONTRIBUTIONS AND FUNDING POLICY

Funding of the Plan is provided by contributions from the Town and the employees. The Town's funding policy provides for annual actuarially determined periodic contributions at rates that, for individual employees, increase gradually over time so that sufficient assets will be available to pay benefits when due.

#### NOTES TO FINANCIAL STATEMENTS

## FOR THE FISCAL YEAR ENDED SEPTEMBER 30, 2020

# NOTE 2 – PLAN DESCRIPTION (CONTINUED)

#### CONTRIBUTIONS AND FUNDING POLICY (CONTINUED)

Effective October 1, 2016, the employee contribution for general employees and senior management increased from 6% to 8%. The employee previously contributing 5% of their covered compensation is now required to contribute 7%. Police officers continue to contribute 8%.

#### BENEFITS PROVIDED

The Plan provides normal retirement, early retirement, delayed retirement, disability retirement, death benefits and termination benefits. The Plan considers creditable service and average final compensation as part of the benefit calculation.

#### Creditable Service

All service of a Plan member measured in years and completed months since latest date of hire with the Town.

#### Average Final Compensation (AFC)

The average of basic compensation during the highest three years (five years for general employees) of the ten years preceding termination of employment; does not include bonuses, overtime, lump sum payments of unused leave or other nonregular compensation.

#### Normal Retirement

Eligibility – For sworn police officers that retired on or before February 1, 2020, the earliest of (1) age 52 with 20 years of creditable service, (2) age 62 with 5 years of creditable service, (3) completion of 25 years of creditable service or (4) the completion of 15 years and 4 months of service if hired on a full time basis in March 2003. For sworn police officers that retired after February 1, 2020, the earliest of (1) age 50 with 20 years of creditable service, (2) age 59 with 5 years of creditable service, (3) completion of 25 years of creditable service or (4) the completion of 15 years and 4 months of service if hired on a full time basis in March 2003. For the Town Manager, age 64 with 7 years of creditable service. For the Town Attorney, if employed by the Town on a full-time basis, the earlier of (1) age 62 with 15 years of creditable service. For all other employees, the earlier of (1) age 62 with 15 years of creditable service or (2) age 65 with 10 years of creditable service.

#### NOTES TO FINANCIAL STATEMENTS

#### FOR THE FISCAL YEAR ENDED SEPTEMBER 30, 2020

### NOTE 2 – PLAN DESCRIPTION (CONTINUED)

#### BENEFITS PROVIDED (CONTINUED)

#### Normal Retirement (continued)

Benefit Accrual Rate per Year of Service Based on

	1	Employee Contribution Rate of			
Period of Service	<u>5%</u>	<u>6%</u>	<u>7%</u>	<u>8%</u>	
Before 10/1/1979***	N/A	N/A	N/A	N/A	
10/1/1979 - 6/30/1996	$1^{2}/_{3}\%$	N/A	2%	N/A	
7/1/1996 - 1/31/2003	$1^{2}/_{3}\%$	N/A	2%	2.5%	
2/1/2003 - 9/30/2005	2%	2.5%	N/A	N/A	
10/1/2005 - 9/30/2006	2%	2.5%	N/A	3%*	
10/1/2006 - 9/30/2016	2%	2.5%	N/A	3.5%*	
After 10/1/16	N/A	N/A	2.65%	3.5%**	

<sup>\*</sup> For police officers only.

Effective October 1, 2016, the maximum benefit is 90% of AFC (68% of AFC for general employees and 80% of AFC for Senior Management).

#### Early Retirement

Eligibility – The earlier of (a) age 55 with creditable service regardless of age.

Benefit – 15 years of creditable service, or (b) 20 years of creditable service as normal retirement benefit using AFC and creditable service as of early retirement date but payable at normal retirement date assuming continued employment. Alternatively, benefits may commence immediately after reduction of 0.5% for each month early retired.

#### Delayed Retirement

Eligibility – Retirement after normal retirement date.

Benefit – Calculated in the same manner as normal retirement benefit using AFC and creditable service as of delayed retirement date.

<sup>\*\* 3.5%</sup> for police officers, 3.0% for Senior Management and 2.8% for general employees

<sup>\*\*\*</sup> Before 10/1/1979 employee contributions were not required to receive the  $1^{2}/_{3}\%$  multiplier

#### NOTES TO FINANCIAL STATEMENTS

## FOR THE FISCAL YEAR ENDED SEPTEMBER 30, 2020

### NOTE 2 – PLAN DESCRIPTION (CONTINUED)

#### **BENEFITS PROVIDED (CONTINUED)**

# Disability Retirement

- 1. Service Connected:
  - a) Eligibility Total and permanent disability incurred prior to normal retirement date as a direct result of performance of service to the Town and eligible for social security disability benefits.
  - b) Benefit 75% (if injury) or 45% (if disease) of the rate of pay in effect on date of disability payable for life or until recovery. For general employees, less social security disability benefits; there is an offset for workers' compensation to the extent that the disability benefit plus the workers' compensation benefit exceed 100% of pre-retirement salary.
- 2. Non-Service Connected:
  - a) Eligibility Total and permanent disability not incurred as a direct result of performance of service to the Town.
  - b) Benefit Accrued pension benefit.

#### Death Benefit

- 1. Pre-Retirement Refund of accumulated contributions.
- 2. After normal retirement date but before actual retirement Survivor benefit payable in accordance with optional form of benefit chosen by member.
- 3. After Retirement Refund of any remaining accumulated contributions or optional survivor's benefits if elected.

#### Termination Benefit

Upon termination prior to normal or early retirement date a member shall be entitled to choose (1) or (2) below, where:

- 1. A refund of accumulated contributions.
- 2. The benefit as for normal retirement using AFC and creditable service as of date of termination multiplied by the applicable percentage, commencing upon the earliest date a member would have attained normal retirement had the member remained in service (age 65 for general employees).

#### NOTES TO FINANCIAL STATEMENTS

## FOR THE FISCAL YEAR ENDED SEPTEMBER 30, 2020

### NOTE 2 – PLAN DESCRIPTION (CONTINUED)

#### BENEFITS PROVIDED (CONTINUED)

#### Cost-of-Living Adjustment

Beginning January 1, 2004 and each January 1 thereafter, a 1.5% automatic annual cost of living increase is provided for all current and future retirees, disabled, beneficiaries and vested terminated members.

#### **INVESTMENT POLICY**

The following was the Board's adopted asset allocation policy target allocation during the fiscal year ended September 30, 2020:

Asset Class	Target Allocation
Domestic Equity Large Cap	32%
Convertibles	5
Domestic Mid Cap Equity	5
Domestic Small Cap Equity	5
Infrastructure	5
International Equity	10
Real Estate (REIT)	5
Real Estate (Direct)	5
Fixed Income	25
Cash	3
Total	<u>100</u> %

#### Rate of Return

For the fiscal year ended September 30, 2020, the annual money-weighted rate of return on Plan investments, net of pension plan investment expense, was 5.38%. The money-weighted rate of return expresses investment performance, net of investment expense, adjusted for the changing amounts actually invested. Inputs to the dollar-weighted rate of return calculation are determined on a monthly basis.

#### NOTES TO FINANCIAL STATEMENTS

## FOR THE FISCAL YEAR ENDED SEPTEMBER 30, 2020

#### NOTE 2 – PLAN DESCRIPTION (CONTINUED)

## DEFERRED RETIREMENT OPTION PROGRAM

#### **Police Officers**

The Town maintains a Deferred Retirement Option Program (DROP) initially for police officers and communications operators only. The eligibility requirement is attainment of normal retirement date. The maximum period of participation in the DROP is five years. A police officer's account shall be credited with interest based upon the actual fund investment return. No payments may be made from the DROP until the employee actually separates from service with the Town. There are no police officers currently participating in the DROP program as of September 30, 2020.

## General Employees

Effective August 13, 2013, the Town Commission passed an Ordinance, which amended the Deferred Retirement Option Program (DROP) to include all members of the Plan who reach the earliest normal retirement age whereby such member shall be eligible to participate in the DROP plan. The maximum period of participation in the DROP is sixty months. Nine (9) general employees are currently participating in the DROP as of September 30, 2020.

As of September 30, 2020, the combined balance in the DROP account was \$112,216. These amounts are included in the total investment balance presented on the statement of fiduciary net position.

#### NOTE 3 – INVESTMENTS

The investment activity of the Plan is directed by an investment consultant. All investments made or held by the Plan shall be limited to the following, as per the Plan's investment policy:

- 1. Cash equivalents.
- 2. Obligations issued by the United States Government or obligations guaranteed as to principal and interest by the United States Government or by an agency of the United States Government.
- 3. Bonds issued by the State of Israel. Foreign equity investments shall not exceed 10% of the Plan assets.

#### NOTES TO FINANCIAL STATEMENTS

#### FOR THE FISCAL YEAR ENDED SEPTEMBER 30, 2020

#### NOTE 3 – INVESTMENTS (CONTINUED)

- 4. Bonds or other evidences of indebtedness issued or guaranteed by a corporation organized under the laws of the United States or any state, organized territory of the United States, or District of Columbia provided the corporation is listed on the recognized national stock exchanges or on the National Market System of the NASDAQ stock market, the issuer has an investment quality rating within the top three rating classifications by at least two major services (Standard and Poor's, Moody's or Fitch). Up to 10% of the bond portfolio may be invested in the fourth rating classification (by two of the above rating services).
- Equity investments (common stock, convertible bonds and preferred stocks) in a
  corporation listed on one or more of the recognized national exchanges or on the
  National Market System of the NASDAQ stock market and ETF exchange-traded
  funds.
- 6. Commingled equity, bond, real estate, or money market funds whose investments are restricted to securities meeting the criteria of this section. Investments in equities are not to exceed 70% of the Plan assets at market, and no more than 5% at cost of the equities may be invested in a single company.

#### 7. Collective Investment Trust.

Investments held in trust for Plan benefits consisted of the following as of September 30:

		2020
Investments		
Money market funds	\$	215,296
U.S. treasury securities		87,167
Municipal obligations		302,946
Corporate bonds		2,748,137
Mortgage backed securities		3,108,016
Equities		
Common stock and American depositary receipts		
and exchange traded funds		6,318,023
Mutual funds	1	1,112,824
Real estate investment trusts		132,002
Collective investment trust		666,186
Core real estate fund		1,493,186
Total	<u>\$ 2</u>	6,183,783

#### NOTES TO FINANCIAL STATEMENTS

## FOR THE FISCAL YEAR ENDED SEPTEMBER 30, 2020

### NOTE 3 – INVESTMENTS (CONTINUED)

#### INTEREST RATE RISK

Interest rate risk refers to the portfolio's exposure to fair value losses arising from increasing interest rates. In accordance with its investment policy, the Plan manages its exposure to declines in the fair value of its securities through a conservative approach of managing portfolio exposure to duration, maturity and sector relative to market indices.

As of September 30, 2020, the Plan had the following investments and maturities subject to interest rate risk:

		Sector
Investment Type	Fair Value	Distribution
Corporate bonds	\$ 2,748,137	44.0%
U.S. treasury securities	87,167	1.4%
Mortgage backed securities	3,108,016	49.8%
Municipal obligations	302,946	4.8%
Total Fair Value	\$ 6,246,266	100.0%

Maturity Distribution		Credit Qua	lity Distribution
	% of Fixed		% of Fixed
Years	Income Securities	Rating	Income Securities
0-1	5.3%	AAA	2.4%
1-5	19.1%	AA	54.0%
5-10	33.7%	A	17.6%
10+	41.9%	BBB	21.5%
	<u>100.0</u> %	Not Rated	4.5%
	_		<u>100.0</u> %

#### CUSTODIAL CREDIT RISK

Custodial credit risk is defined as the risk that the Plan may not recover cash and investments held by another party in the event of financial failure. Custodial credit risk is limited since investments are held in independent custodial safekeeping accounts in the name of the Plan.

#### NOTES TO FINANCIAL STATEMENTS

## FOR THE FISCAL YEAR ENDED SEPTEMBER 30, 2020

#### NOTE 3 – INVESTMENTS (CONTINUED)

#### CREDIT RISK

State law limits investments in commercial paper to the two top ratings issued by nationally recognized statistical rating organizations (NRSROs). It is the Plan's policy to limit its investments in this investment type to the top two ratings issued by NRSROs. The Investment Policy of the Plan states it is permitted to invest in corporate bonds with an investment quality rating with the top three rating classifications by at least two major rating services (Standard & Poor's (S&P), Moody's or Fitch) and up to 10% of the bond portfolio may be invested in the 4<sup>th</sup> rating classification (by two of the noted rating services). The corporate bonds held by the Plan met the rating classifications and ranged from BBB to AAA under S&P and from BAA1 to A1 under Moody's. The mortgage backed securities were rated AA+ and Aaa by S&P and Moody's, respectively. U.S. Government Agency obligations or obligations guaranteed by an agency of the U.S. Government are not subject to credit risk.

#### CONCENTRATION OF CREDIT RISK

The Plan's investment policy does not allow for an investment in any one issuer, other than U.S. Government securities, that is in excess of five percent (5%) of the Plan's total investments. No investment in any one organization represents five percent (5%) or more of the fiduciary net position restricted for pension benefits.

#### RISKS AND UNCERTAINTIES

The Plan has investments in a combination of stocks, bonds, government securities and other investment securities. Investment securities are exposed to various risks, such as interest rate, market and credit risk. Due to the level of risk associated with certain investment securities and the level of uncertainty related to changes in the value of investment securities, it is at least reasonably possible that changes in risks in the near term could materially affect balances and the amounts reported in the statement of fiduciary net position and the statement of changes in fiduciary net position. The Plan, through its investment consultant, monitors the Plan's investments and the risks associated therewith on a regular basis, which the Plan believes minimizes these risks.

#### NOTES TO FINANCIAL STATEMENTS

## FOR THE FISCAL YEAR ENDED SEPTEMBER 30, 2020

### NOTE 3 – INVESTMENTS (CONTINUED)

#### FAIR VALUE HIERARCHY

Fair value is defined as the price that would be received to sell an asset or paid to transfer a liability in an orderly transaction between market participants at the measurement date. The Plan categorizes its fair value measurements within the fair value hierarchy established by generally accepted accounting principles. The fair value hierarchy categorizes the inputs to valuation techniques used to measure fair value into three levels based on the extent to which inputs used in measuring fair value are observable in the market.

- Level 1 Investments' fair values based on prices quoted in active markets for identical assets.
- Level 2 Investments' fair values based on observable inputs for the assets either directly or indirectly, other than those considered Level 1 inputs, which may include quoted prices for identical assets in markets that are not considered to be active, and quoted prices of similar assets in active or inactive markets.
- Level 3 Investments' fair values based upon unobservable inputs.

The following is a description of the fair value techniques for the Plan's investments. Level 1 and 2 prices are obtained from various pricing sources by the Plan's custodian bank:

Equity securities classified in Level 1 of the fair value hierarchy are valued using prices quoted in active markets for those securities. This includes domestic and foreign common stock, American depository receipts (ADR), and exchange traded funds (ETF).

Debt securities classified in Level 2 of the fair value hierarchy are valued using pricing inputs that reflect the assumptions market participants would use to price an asset or liability and are developed based on market data obtained from sources independent of the reporting entity. This includes U.S. Treasury and corporate bonds, municipal bonds and mortgage backed securities.

#### NOTES TO FINANCIAL STATEMENTS

# FOR THE FISCAL YEAR ENDED SEPTEMBER 30, 2020

# NOTE 3 – INVESTMENTS (CONTINUED)

# FAIR VALUE HIERARCHY (CONTINUED)

The following is a summary of the fair value hierarchy of investments as of September 30, 2020:

Fair Value Measurements Using								
	Quoted Prices							
	in Active							
			Significant					
			Unobservable					
0/20/2020			Inputs					
9/30/2020	(Level 1)	(Level 2)	(Level 3)					
\$ 87,167	\$	\$ 87,167	\$					
2,748,137		2,748,137						
302,946		302,946						
3,108,016		3,108,016						
6,246,266		6,246,266						
6,318,023	6,318,023							
11,112,824	11,112,824							
132,002	132,002							
17,562,849	17,562,849							
23,809,115	\$ 17,562,849	\$6,246,266	\$					
)*								
1,493,186								
666,186								
2,159,372								
215,296								
\$ 26,183,783								
	9/30/2020 \$ 87,167 2,748,137 302,946 3,108,016 6,246,266  6,318,023 11,112,824 132,002 17,562,849 23,809,115 )*  1,493,186 666,186 2,159,372 215,296	Quoted Prices in Active Markets for Identical Assets 9/30/2020 (Level 1)  \$ 87,167 \$ 2,748,137 302,946 3,108,016 6,246,266  6,318,023 6,318,023 11,112,824 11,112,824 132,002 132,002 17,562,849 17,562,849  23,809,115 \$ 17,562,849  )*  1,493,186 666,186 2,159,372 215,296	Quoted Prices in Active Markets for Identical Assets (Level 1)  \$ 87,167 \$ \$ 87,167  2,748,137 2,748,137  302,946 302,946  3,108,016 3,108,016  6,246,266 6,246,266   6,318,023 6,318,023 11,112,824 11,112,824  132,002 132,002 17,562,849 17,562,849 23,809,115 \$ 17,562,849 \$6,246,266   1,493,186  666,186  2,159,372  215,296					

<sup>\*</sup> Certain investments that are measured at net asset value have not been classified in the fair value hierarchy. The fair value amounts presented in this table are intended to permit reconciliation of the fair value hierarchy to the total investment line item in the Statement of Fiduciary Net Position.

#### NOTES TO FINANCIAL STATEMENTS

## FOR THE FISCAL YEAR ENDED SEPTEMBER 30, 2020

### NOTE 3 – INVESTMENTS (CONTINUED)

#### FAIR VALUE HIERARCHY (CONTINUED)

The following table summarizes investments for which fair value is measured using the net asset value per share practical expedient, including their related unfunded commitments and redemption restrictions.

<b>Investments Measured at NAV</b>	7		Redemption	Redemption
	Fair	Unfunded	Frequency (if	Notice
_	Value	Commitments	Currently Eligible)	Period
Core Real Estate Fund (1)	\$1,493,186	\$	Quarterly	N/A
Collective Investment Trust (2)	\$ 666,186	\$	5 Day Notice	N/A

- (1) Core Real Estate Fund. This fund is an open-end core real estate fund with a diversified portfolio of income producing institutional properties throughout the U.S. This investment is valued at NAV and is redeemable on a quarterly basis.
- (2) Collective Investment Trust. This fund investment objective is to seek to achieve maximum total return by investing globally in publicly traded infrastructure companies. This investment is valued at NAV and is redeemable with 5-day notice.

## NOTE 4 – TAX STATUS

It is the Board's position that the Plan is currently being operated in compliance with the applicable requirements of the Internal Revenue Code.

#### NOTES TO FINANCIAL STATEMENTS

## FOR THE FISCAL YEAR ENDED SEPTEMBER 30, 2020

#### NOTE 5 – NET PENSION LIABILITY OF THE TOWN

The components of the Town's net pension liability at September 30, 2020:

\$ 31,877,078
(26,249,729)
\$ 5,627,349
82.35%

#### SIGNIFICANT ACTUARIAL ASSUMPTIONS

The total pension liability was determined by an actuarial valuation as of October 1, 2019 rolled forward to September 30, 2020 using the following actuarial assumptions applied to all measurement periods.

Inflation	2.50%
Investment rate of return	7.25%

RP 2000 Annuitant Combined Healthy – Sex Distinct. For disabled participants, the RP 2000 Combined Disabled Mortality Table was used with separate rates for males and females with fully generational mortality improvements projected to each future decrement date with Scale AA.

#### LONG-TERM EXPECTED RATE OF RETURN

The long-term expected rate of return on Plan investments was determined based upon the historical average (means returns) which best-estimate ranges of expected future real rates of return. In order to determine the real rates of return, it is necessary to subtract the expected inflation rate from the nominal investment return and investment expenses. The long-term expected rate of return for the Plan was calculated by weighting the expected future rates of return of each asset class by the corresponding target allocation percentages.

#### NOTES TO FINANCIAL STATEMENTS

#### FOR THE FISCAL YEAR ENDED SEPTEMBER 30, 2020

### NOTE 5 – NET PENSION LIABILITY OF THE TOWN (CONTINUED)

#### LONG-TERM EXPECTED RATE OF RETURN

Best estimates of real rates of return for each major asset class included in the Plan's target asset allocation as of September 30, 2020 is summarized in the following table:

	Long-Term Expected
Asset Class	Real Rate of Return
Domestic Equity	10.50%
International Equity	6.30%
Fixed Income	6.00%
Real Estate	8.70%
Cash	2.70%

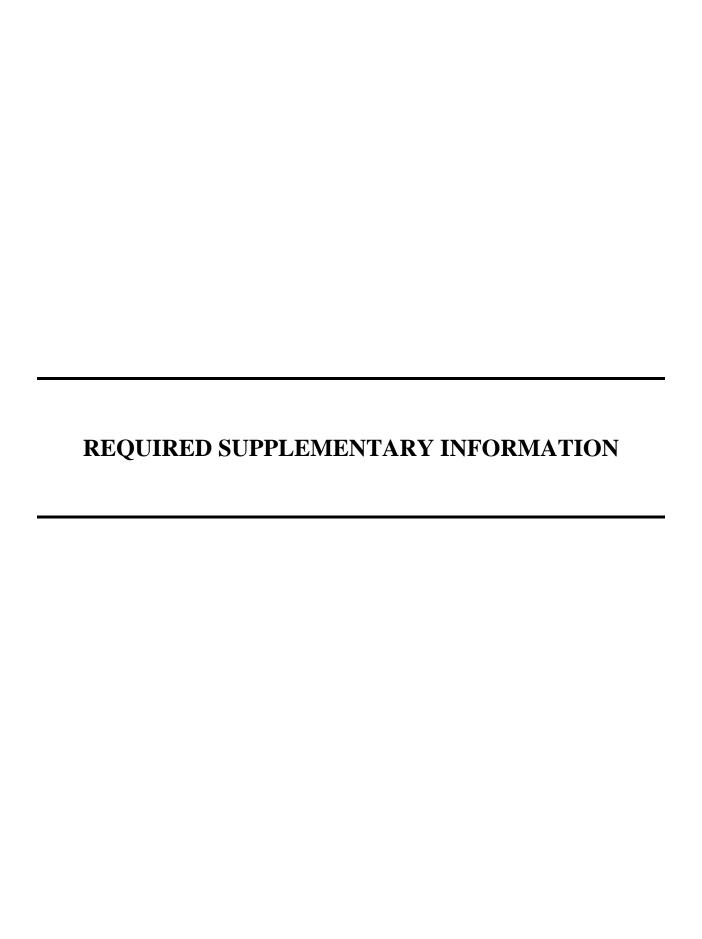
#### DISCOUNT RATE

The discount rate for September 30, 2020 used to measure the total pension liability was 7.25%. This discount rate was based on the expected rate of return on Plan investment. The projection of cash flow used to determine this discount rate assumed that Plan member contributions will be made at the current contribution rate and that employer contributions will be made at rates equal to the difference between actuarially determined contribution rates and the member rate. Based on these assumptions, the Plan's fiduciary net position was projected to be available to make all projected future benefit payments of current Plan members. Therefore, the long-term expected rate of return on Plan investments was applied to all periods of projected benefit payments to determine the total pension liability of the Town.

#### SENSITIVITY OF THE NET PENSION LIABILITY TO CHANGES IN THE DISCOUNT RATE

The following presents the Town's net pension liability of the Plan sponsor for September 30, 2020, calculated using the following discount rates below:

	Ne	Net Pension Liability							
	1%	Current	1%						
	Decrease	Decrease Discount Increase							
	(6.25%)	Rate (7.25%)	(8.25%)						
Net Pension Liability	\$ 10,279,797	\$ 5,627,349	\$ 1,834,157						



#### REQUIRED SUPPLEMENTARY INFORMATION

# SCHEDULE OF CHANGES IN THE TOWN'S NET PENSION LIABILITY AND RELATED RATIOS

Measurement Date, September 30,	2020	2019	2018	2017	2016	2015	2014
Total Pension Liability							
Service cost	\$ 1,317,790	\$ 1,113,128	\$ 1,002,537	\$ 1,052,014	\$ 932,365	\$ 901,998	\$ 888,988
Interest	2,186,887	1,870,676	1,745,881	1,646,114	1,458,652	1,336,817	1,227,596
Benefit changes	2,630,481			282,066			35,244
Difference between actual and expected experience	(293,683)	388,826	(348,726)	297,252	(35,527)	100,031	170,264
Changes of assumptions	(617,989)	·		93,312	402,653		,
Benefit payments, including refunds of	(= -,,			,-	,,,,,,		
member contributions	(877,926)	(1,308,821)	(819,116)	(651,287)	(602,692)	(665,019)	(545,746)
Net Change in Total Pension Liability	4,345,560	2,063,809	1,580,576	2,719,471	2,155,451	1,673,827	1,776,346
Total Pension Liability - Beginning	27,531,518	25,467,709	23,887,133	21,167,662	19,012,211	17,338,384	15,562,038
Total Pension Liability - Ending (a)	\$ 31,877,078	\$ 27,531,518	\$ 25,467,709	\$ 23,887,133	\$ 21,167,662	\$ 19,012,211	\$17,338,384
Plan Fiduciary Net Position							
Contributions - Town	\$ 1,141,115	\$ 817,472	\$ 917,274	\$ 797,359	\$ 757,304	\$ 727,022	\$ 631,584
Contributions - Members	696,438	498,404	459,190	462,846	383,619	387,678	349,600
Net investment income	1,267,297	990,373	1,579,816	2,017,750	1,850,415	(128,796)	1,396,431
Benefit payments, including refunds of	-,,	,	-,,	_,,,,,,,,	-,,	(,)	-,,
member contributions	(877,926)	(1,308,821)	(819,116)	(651,287)	(602,690)	(665,019)	(545,746)
Administrative expense	(108,170)	(118,212)	(120,389)	(85,518)	(130,686)	(85,426)	(80,194)
Other expenses	(57,617)						
				-			
Net Change in Plan Fiduciary Net Position	2,061,137	879,216	2,016,775	2,541,150	2,257,962	235,459	1,751,675
Plan Fiduciary Net Position - Beginning	24,188,592	23,309,376	21,292,601	18,751,451	16,493,489	16,258,030	14,506,355
	A 4 4 4 0 7 4 0		A 44 400 45				
Plan Fiduciary Net Position - Ending (b)	\$ 26,249,729	\$ 24,188,592	\$ 23,309,376	\$21,292,601	\$ 18,751,451	\$ 16,493,489	\$16,258,030
Net Pension Liability - Ending (a) - (b)	\$ 5,627,349	\$ 3,342,926	\$ 2,158,333	\$ 2,594,532	\$ 2,416,211	\$ 2,518,722	\$ 1,080,354
The Tension Liability - Ending (a) - (b)	<u>ψ 3,027,312</u>	Ψ 3,3 12,720	Ψ 2,130,333	ψ 2,371,33 <u>2</u>	Ψ 2,110,211	Ψ 2,310,722	Ψ 1,000,551
Plan Fiduciary Net Position as a Percentage of							
the Total Pension Liability	82.35%	87.86%	91.53%	89.14%	88.59%	86.75%	93.77%
the Total Tellision Emonity	02.5570	07.0070	71.5570	0,11.70	00.5770	00.7570	75.7.70
Covered Payroll	\$ 6,702,791	\$ 6,239,285	\$ 5,849,505	\$ 5,766,823	\$ 5,710,172	\$ 5,321,296	\$ 5,305,109
-							
Net Pension Liability as a Percentage of							
Covered Payroll	83.96%	53.58%	36.90%	44.99%	42.31%	47.33%	20.36%

This schedule is presented as required by accounting principles generally accepted in the United States of America, however, until a full 10-year trend is compiled, information is presented for those years available.

# REQUIRED SUPPLEMENTARY INFORMATION

## SCHEDULE OF TOWN CONTRIBUTIONS

Fiscal Year End 9/30	De	ctuarially etermined entribution	C	Actual ontribution	D	ontribution Deficiency (Excess)	Covered Payroll	Actual Contribution as a % of Covered Payroll
2011 2012 2013 2014 2015 2016 2017 2018 2019	\$	625,963 515,440 534,209 631,584 727,022 757,304 797,359 917,274 817,472	\$	625,963 515,440 534,209 631,584 727,022 757,304 797,359 917,274 817,472	\$	    	\$ 4,016,852 4,053,208 4,359,957 5,305,109 5,321,296 5,710,172 5,766,823 5,849,505 6,239,285	15.58% 12.72% 12.25% 11.91% 13.66% 13.26% 13.83% 15.68% 13.10%
2020		945,871		1,141,115		(195,244)	6,702,791	17.02%

#### **Notes to the Schedule**

Actuarially determined contribution rates are calculated as of October 1, two years prior to the end of the fiscal year in which contributions are reported.

Significant methods and assumptions based on the October 1, 2018 actuarial valuation were used to determine contribution rates for fiscal year end September 30, 2020:

Actuarial cost method	Entry age
Amortization method	Level dollar, closed
Asset valuation method	5 year smoothed market
Salary increases	4.0% - 8.0%
Inflation	2.5%
Cost of living adjustments	1.5%
Investment rate of return	7.25%

Mortality rates were based on the RP 2000 Annuitant Combined Healthy – Sex Distinct. For disabled participants, the RP 2000 Combined Disabled Mortality Table was used with separate rates for males and females with fully generational mortality improvements projected to each future decrement date with Scale AA.

## REQUIRED SUPPLEMENTARY INFORMATION

## SCHEDULE OF INVESTMENT RETURNS

September 30,	2020	2019	2018 2017		2016 2015		2014
Annual money-weighted rate of return, net of investment expense	5.38%	4.34%	7.64%	10.87%	11.30%	-0.30%	9.80%


This schedule is presented as required by accounting principles generally accepted in the United States of America, however, until a full 10-year trend is compiled, information is presented for those years available.



#### SCHEDULES OF ADMINISTRATIVE AND INVESTMENT EXPENSES

# FOR THE FISCAL YEAR ENDED SEPTEMBER 30, 2020 (WITH COMPARATIVE TOTALS FOR THE FISCAL YEAR ENDED SEPTEMBER 30, 2019)

		2020	2019		
Administrative Expenses				_	
Professional Services					
Attorney	\$	50,344	\$	29,978	
Actuarial		22,307		36,569	
Auditing services		15,746		15,258	
Plan Administrator		13,230		16,290	
Secretarial and other		4,283		14,579	
<b>Total Professional Services</b>		105,910		112,674	
Insurance Expense					
Fiduciary liability insurance		2,261		5,535	
<b>Total Administrative Expenses</b>	<u>\$</u>	108,171	<u>\$</u>	118,209	
Investment Expenses					
Investment Manager Fees					
Highland Capital Management	\$	32,937	\$	43,062	
New Tower Trust		13,004		12,713	
Westwood Trust				5,128	
<b>Total Investment Manager Fees</b>		45,941		60,903	
Investment Consultant Fees					
Burgess Chambers		25,000		25,000	
Custodian Fees					
SunTrust Bank		20,180		25,486	
<b>Total Investment Expenses</b>	\$	91,121	\$	111,389	





# INDEPENDENT AUDITORS' REPORT ON INTERNAL CONTROL OVER FINANCIAL REPORTING AND ON COMPLIANCE AND OTHER MATTERS BASED ON AN AUDIT OF FINANCIAL STATEMENTS PERFORMED IN ACCORDANCE WITH GOVERNMENT AUDITING STANDARDS

To the Pension Board and the Plan Administrator Retirement Plan for Employees of the Town of Surfside

We have audited, in accordance with the auditing standards generally accepted in the United States of America and the standards applicable to financial audits contained in *Government Auditing Standards* issued by the Comptroller General of the United States, the financial statements of the Retirement Plan for Employees of the Town of Surfside (the Plan), as of and for the fiscal year ended September 30, 2020, and the related notes to the financial statements, and have issued our report thereon dated June 10, 2021.

# Internal Control Over Financial Reporting

In planning and performing our audit of the financial statements, we considered the Plan's internal control over financial reporting (internal control) as a basis for designing audit procedures that are appropriate in the circumstances for the purpose of expressing our opinion on the financial statements, but not for the purpose of expressing an opinion on the effectiveness of the Plan's internal control. Accordingly, we do not express an opinion on the effectiveness of the Plan's internal control.

A deficiency in internal control exists when the design or operation of a control does not allow management or employees, in the normal course of performing their assigned functions, to prevent, or detect and correct, misstatements on a timely basis. A material weakness is a deficiency, or a combination of deficiencies, in internal control, such that there is a reasonable possibility that a material misstatement of the entity's financial statements will not be prevented, or detected and corrected on a timely basis. A significant deficiency is a deficiency, or a combination of deficiencies, in internal control that is less severe than a material weakness, yet important enough to merit attention by those charged with governance.

Our consideration of internal control was for the limited purpose described in the first paragraph of this section and was not designed to identify all deficiencies in internal control that might be material weaknesses or significant deficiencies. Given these limitations, during our audit we did not identify any deficiencies in internal control that we consider to be material weaknesses. We did identify a certain deficiency in internal control, described in the accompanying schedule of findings and responses as item, SD2020-001, that we consider to be a significant deficiency.



# Compliance and Other Matters

As part of obtaining reasonable assurance about whether the Plan's financial statements are free from material misstatement, we performed tests of its compliance with certain provisions of laws, regulations and contracts, noncompliance with which could have a direct and material effect on the financial statements. However, providing an opinion on compliance with those provisions was not an objective of our audit, and accordingly, we do not express such an opinion. The results of our tests disclosed instances of noncompliance or other matters that are required to be reported under *Government Auditing Standards* and which are described in the accompanying schedule of findings and responses as item SD2020-001.

# Purpose of this Report

The purpose of this report is solely to describe the scope of our testing of internal control and compliance and the results of that testing, and not to provide an opinion on the effectiveness of the entity's internal control or on compliance. This report is an integral part of an audit performed in accordance with *Government Auditing Standards* in considering the entity's internal control and compliance. Accordingly, this communication is not suitable for any other purpose.

Miami, FL

June 10, 2021

Marcun LLP

#### SCHEDULE OF FINDINGS AND RESPONSES

## FOR THE FISCAL YEAR ENDED SEPTEMBER 30, 2020

#### I. CURRENT YEAR FINDING AND RECOMMENDATION

SIGNIFICANT DEFICIENCY

#### **SD2020-001 – Delinquent Employee Contributions**

#### Criteria/Condition/Cause

Per Florida Statutes 112.64(1), employee contributions shall be deposited in the retirement system or Plan at least monthly. During our audit, we noted for the fiscal year ended September 30, 2020, participant contributions for three pay periods were not remitted timely to the Plan. The late remittances ranged from two weeks to four months outside the required timeline per Florida Statute. The delay in remittance was due to a lack of adequate controls and processes in place when the Plan administrator was not available.

#### **Effect**

Florida Statutes 112.64(1) requires employee contributions to be deposited in the plan at least monthly. Failure to remit such contributions to the Plan in a timely manner results in noncompliance which may result in penalties to the Plan Sponsor.

#### Recommendation

We recommend the Plan Sponsor review the procedures involved in remittance of participant contributions to the Plan and implement controls to ensure that such contributions are remitted to the Plan in a timely manner, in accordance with Florida Statutes 112.64(1).

# View of Responsible Official and Planned Corrective Action

Plan management agrees with the Auditors' recommendation. The delays noted above were attributed to the change in the Town's ERP module process and the COVID-19 pandemic. With the ERP changes implemented during the year, the Town attempted to transfer the employee contributions through automatic payments (ACH) to the Plan custodian. The ACH payments were rejected by the Custodian due to multiple security criteria's set forth by the Custodian and the Towns ERP module. After multiple attempts, the Town decided to process manual payment to the Custodian. Due to COVID-19 and the lack of availability of authorized signers, the checks were delayed. As a corrective action plan, we have implemented a process schedule to ensure that after every payroll period is completed, the A/P process must be completed by Friday of the same payroll week. At the same time, the Town has designated the Finance Manager as the responsible party to initiate the checks or bank drafts when the Plan administrator is not available.